

- MAKE a home escape plan. Draw a map of your home showing all doors and windows. Discuss the plan with everyone in your home.
- NOW at least two ways out of every room, if possible. Make sure all doors and windows leading outside open easily.
- HAVE an outside meeting place (like a tree, light pole or mailbox) a safe distance from the home where everyone should meet.
- >>> PRACTICE your home fire drill at night and during the day with everyone in your home, twice a year.
- PRACTICE using different ways out.
- >>> TEACH children how to escape on their own in case you can't help them.
-))) CLOSE doors behind you as you leave.

IF THE ALARM SOUNDS...

- If the smoke alarm sounds, GET OUT AND STAY OUT. Never go back inside for people or pets.
- If you have to escape through smoke, GET LOW AND GO under the smoke to your way out.
- **CALL** the fire department from outside your home.

FACTS

- A closed door may slow the spread of smoke, heat, and fire. Install smoke alarms inside every sleeping room and outside each separate sleeping area. Install alarms on every level of the home. Smoke alarms should be interconnected. When one smoke alarm sounds, they all sound.
- According to an NFPA survey, only **one of every three**American households have actually developed and practiced a home fire escape plan.
- (!) While **71%** of Americans have an escape plan in case of a fire, only **47%** of those have practiced it.
- (1) One-third of American households who made an estimate thought they would have at least 6 minutes before a fire in their home would become life-threatening. The time available is often less. And only 8% said their first thought on hearing a smoke alarm would be to get out!



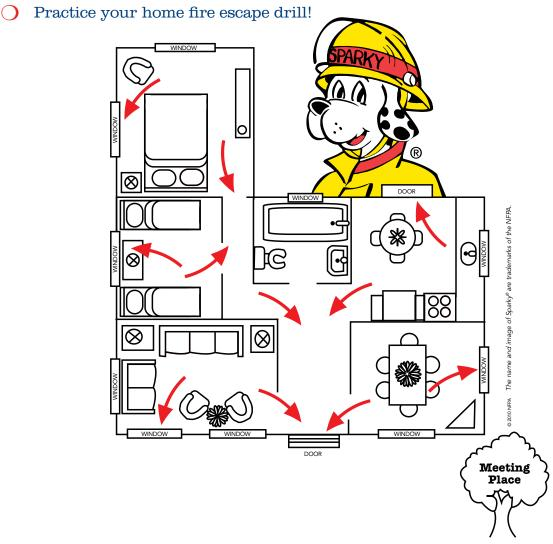
Your Source for SAFETY Information

NFPA Public Education Division • 1 Batterymarch Park, Quincy, MA 02169



How to Make a Home Fire Escape Plan

- O Draw a map of your home. Show all doors and windows.
- Visit each room. Find two ways out.
- All windows and doors should open easily. You should be able to use them to get outside.
- Make sure your home has smoke alarms. Push the test button to make sure each alarm is working.
- Pick a meeting place outside. It should be in front of your home. Everyone will meet at the meeting place.
- Make sure your house or building number can be seen from the street.
- Talk about your plan with everyone in your home.
- O Learn the emergency phone number for your fire department.




Make your own home fire escape plan on the back of this paper.

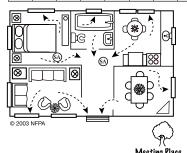


Home Fire Escape Plan

Memorize your fire department's emergency phone number and write it here: _

Use the space below to create your home fire escape plan.





- Draw a floor plan or a map of your home. Show all doors and windows.
- Mark two ways out of each room.
- Mark all of the smoke alarms with (SA). Smoke alarms should be in each sleeping room, outside each sleeping area, and on every level of the home.
- Pick a family meeting place outside where everyone can meet.
- Remember, practice your plan at least twice a year!



Check out www.sparky.org for fire safety games and activities. **NFPA** Sparky® is a trademark of NFPA.

Grown-ups: Children don't always awake when the smoke alarm sounds. Know what your child will do before a fire occurs. Get more information on smoke alarms and escape planning at www.nfpa.org/factsheets.